

NPI-19 Series Medium Pressure Sensors



Applications

- Process control systems
- Hydraulic systems and valves
- Biomedical instruments
- Refrigeration and HVAC controls
- Appliances and consumer electronics
- Ship and marine systems
- Aircraft and avionic systems

Features

- Solid state, high reliability
- 316L stainless steel, ISO sensor design
- ±0.5% static accuracy
- Temperature compensated 32°F to 158°F (0°C to 70°C)
- High sensitivity, 100 mV FSO with 1.0 mA excitation
- Linearity 0.1% FSO typical
- Four standard ranges: 0 to 15 psig (0 to 1 bar), 0 to 250 psig (0 to 17 bar) available in gauge or absolute
- Voltage driven ranges: 15, 30, 50, 100, 200 and 300 psi (1, 2, 3, 7, 14 and 20 bar) gauge and absolute
- Standard configurations include:
 - 1/2 in-20 UNF threaded male port with 1.0 in (25 mm) flange
 - 0.74 in (18.8 mm) diameter x 0.28 in (7 mm) long cylinder with o-ring seals
 - _ 1/4 in-18 NPT male port with 7/8 in (22 mm) flange
 - _ 1/8 in-27 NPT male port with 7/8 in (22 mm) flange
- Custom configurations and other pressure ranges available. Please consult the factory.

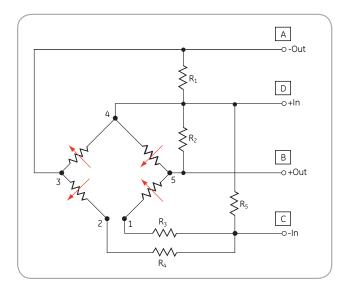
Amphenol Advanced Sensors

NPI-19 Series Specifications

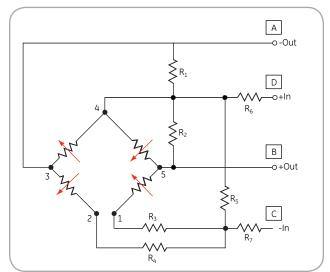
Current Driven Medium Pressure, Media Isolated Pressure Sensor

The NovaSensor NPI Series incorporates state-ofthe-art IsoSensor technology, which gives the OEM user the best in price and performance. They are designed to operate in hostile environments and yet give the outstanding sensitivity, linearity, and hysteresis of a silicon sensor. The piezoresistive sensor chip is housed in a fluid filled cylindrical cavity and isolated from measured media by a stainless steel diaphragm and body. As with all NovaSensor silicon sensors, the NPI Series employs SenStable[®] processing technology, providing excellent output stability. The modular design allows for a variety of pressure port modules, which are hermetically welded to the sensor header module. Standard types A, B, H, and J are shown inside.

For compensation of temperature effects, a complete resistor network is supplied on a hybrid ceramic substrate. The IsoSensor design minimizes temperature errors to provide a maximum offset error of 0.75% FSO over the 32°F to 158°F (0°C to 70°C) compensated range.



NPI-19 Series Constant Current schematic diagram



NPI-19 Series Constant Voltage schematic diagram

NPI-19 Series Specifications

Parameter	Value	Notes		
General ⁽⁸⁾				
Pressure Range NPI 19	0 to 100 kPa 0 to 200 kPa 0 to 700 kPa 0 to 1700 kPa	0 to 15 psi (0 to 1 bar) 0 to 30 psi (0 to 2.07 bar) 0 to 100 psi (0 to 6.89 bar) 0 to 250 psi (0 to 17.24 bar)		
NPI-19VC	0 to 103.4 kPa 0 to 206.8 kPa 0 to 344.7 kPa 0 to 689.4 kPa 0 to 1379 kPa 0 to 2068 kPa	0 to 15 psi (0 to 1 bar) 0 to 30 psi (0 to 2.07 bar) 0 to 50 psi (0 to 3.44 bar) 0 to 100 psi (0 to 6.89 bar) 0 to 200 psi (0 to 14 bar) 0 to 300 psi (0 to 21 bar)		
Maximum Overpressure	2x	rated pressure		
Electrical @ 77°F (25°C)	unless otherwise stated			
Input Excitation NPI-19 NPI-19VC Insulation Resistance Input Impedance NPI-19 NPI-19VC Output Impedance Bridge Impedance	1.0 mA 10 VDC 10 ⁸ Ω 4,000 Ω 4,000 Ω 5,000 Ω 5,000 Ω	1.5mA maximum 1.5 VDC maximum @50 VDC ± 20% ± 20% ± 20%		
Environmental				
Temperature Range Operating ⁽⁶⁾ Compensation Shock Life (Dynamic Pressure Cycle)	-40°F to 257°F 32°F to 158°F 10 gRMs 100 g 1 x 10 ⁶ Cycles	(-40°C to 125°C) (0°C to 70°C) 20 to 2000 Hz 11 milliseconds		
Mechanical				
Weight	0.02 lb (10 g) 0.1 lb (45 g)	NPI-19A-XXX NPI-19B/H/J-XXX		
Media Compatibility	All corrosive media compatible with 316 L stainless steel			
Case and Diaphragm Material	316L stainless steel			
Recommended O-Ring Type A Type B	0.66 in x 0.039 (16.76 mm x 1 mm) diameter 2-013 per ISO 3601/1			

Parameter	Units	Min.	Typical	Max.	Notes	
Performance Parameters ⁽⁵⁾ Compensated ⁽¹⁾						
Offset	mV	-2	1	2	mV	
FSO Output NPI-19 NPI-19VC	mV mV	70 99	100 100	130 101	2 2	
Linearity	%FSO	-0.25	0.1	0.25	3	
Hysteresis and Repeatability	%FSO	-0.05	0.01	0.05		
Thermal Accuracy of Offset						
NPI-19 NPI-19VC	%FSO %FSO	-0.75 -1.0	0.2 0.2	0.75 1.0	4 4	
Thermal Accuracy of FSO						
	%FSO	-0.75	02	0.75	4	
Thermal Hysteresis						
	%FSO	-0.2	0.1	0.2	5	
Short-Term Stability of Offset	μ٧/٧				6	
Short-Term Stability of FSO	μV/V		5		6	
Long-Term Stability of Offset	%FSO	%FSO			7	
Long-Term Stability of FSO	%FSO		0.1		7	

1. Performance with offset, thermal accuracy of offset, and thermal accuracy of FSO compensation resistors.

2. FSO with 1.0 mA input excitation, 10 VDC for NPI-19VC.

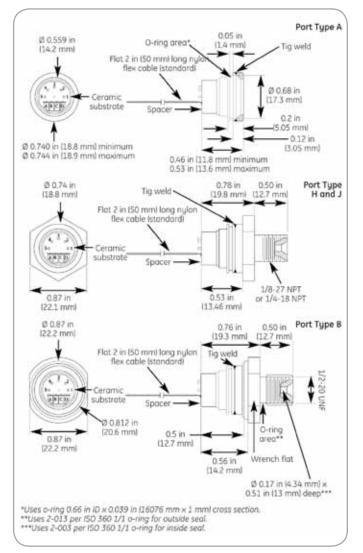
3. Linearity by best fit straight line.

4. 2°F to 158°F (0°C to 70°C) with reference to 77°F (25°C).

5. 32°F to 158°F (0 to 70°C), by design.

- Normalized offset/bridge voltage 100 hours, typical value, not tested in production.
- 7. 1 year, typical value, not tested in production.
- 8. Consult factory for vacuum applications.

NPI-15 Series Specifications



NPI-19 Series dimensions

Ordering Information

NPI-19	Nova	IovaSensor Pressure Type (ISO Sensor)				
	Code	Pressure Port Type				
	А	No por	rt, o-ring seal			
	В	1/2-20	2-20 UNF			
	Н	1/4-18	4-18 NPT			
	J	1/8-27	7 NPT			
		Code 101	Pressure Ranges 100 kPa, 1 mA			
		102	200 kPa, 1 mA			
		701	700 kPa, 1 mA			
		015	015 psi (1 bar), 10 V			
		030	30 psi (2.07 bar), 10 V			
		050	50 psi (3.44 bar), 10 V			
		100	100 psi (6.89 bar), 10 V			
		200	200 psi (14 bar), 10 V 300 psi (21 bar), 10 V Code Description			
		300				
			А	Absolute		
			G Gauge Code Voltage			
				H Constant Current Supply (1.0 mA) V Constant Voltage Supply (10 VDC)		
NPI-19 -	• 	•	V -	▼ Typical model number		

Amphenol Advanced Sensors

www.amphenol-sensors.com

© 2014 Amphenol Corporation. All Rights Reserved. Specifications are subject to change without notice. Other company names and product names used in this document are the registered trademarks or trademarks of their respective owners.