

FCM2630-E00 - Pre-calibrated Module for Refrigerant Gas R-32

Features:

- * Factory calibrated
- * Temperature compensation circuit
- * Resistant to interference gases
- * Compact embedded type module
- * Open collector output (monitoring/alarm/ malfunction output)
- * Meets IEC60335-2-40 requirements

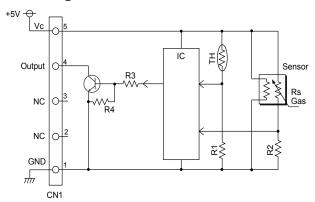
FCM2630-E00 is an embedded type module using the semiconductor gas sensor TGS2630 which is optimized to detect A2L refrigerant gas R-32.

This module enables users to easily build a reliable gas leakage detection system by eliminating electronic circuit design for temperature compensation and the calibration process. In addition, a connector allows easy replacement of the gas sensor module for periodic maintenance.

The TGS2630 gas sensor has a built-in filter to reduce the influence of alcohol and other interference gases, resulting in high selectivity to R-32. For more detailed information on the gas sensor, including sensitivity characteristics, see TGS2630 Product Information.

FCM2630-E00 is capable of satisfying the IEC60335-2-40 Edition 6.0 Annex LL and the JRA4068:2016 (Performance 3) standards. The applicable standards are both limited to refrigerant gas type: R-32.

Circuit Diagram



Applications:

Refrigerant gas leak detection in air conditioning/refrigeration systems



Pin Connections

Pin No.	Name	Description
1	GND	Common ground
2	NC	No connection
3	NC	No connection
4	Output	Monitoring/alarm/malfunction output
5	Vc	Circuit voltage

Connector model: S05B-PASK-2 (made by JST)
Recommended receptacle for connector: PAP-05V-S (made by JST)

Specifications

Model No.		FCM2630-E00
Gas sensor		TGS2630
Target gases		Refrigerant gas R-32
Circuit voltage	Vc	5.0±0.2V DC
Output signals		NPN Open collector (See table below for details.)
Alarm set point		5000ppm
Initial alarm accuracy		R-32: 2800 ~ 7000ppm
Response time		within 30 seconds at 36000ppm R32
Warm-up time		60 seconds after power ON If previous operation mode was in Alarm state when power was turned off, the Alarm state will be resumed before completion of the initial stabilization period.
Operating conditions		-25 ~ 60°C, 20 ~ 95%RH(avoid condensation)
Current consumption		approx. 60mA (Inrush current: 100mA)
Power consumption		approx. 0.3W
Dimensions		25 × 34 × 17mm
Weight		approx. 5g

Output Signals

Operation State	Output
Initial	H: 75msec./L: 300msec.
	Alarm decision and malfunction decision inactive for 60sec. after power on
Monitoring	H: 75msec./L: 300msec.
Alarm	H: 225msec./L: 150msec.
	Alarm state will not change to another operation state.
Malfunction	H: 300msec./L: 75msec.
	Malfunction state will not change to Initial state or Monitoring state. Since gas detection mode continues while in Malfunction state, Malfunction state will change to Alarm state if sensor response reaches or exceeds the alarm set point.

Operation state priority: ① Alarm ② Malfunction ③ Initial ④ Monitoring (The output signals should be connected to external pull-up resistances.)

NOTE 1:

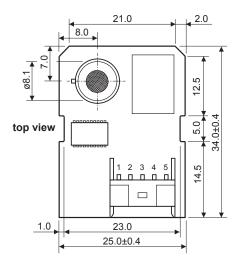
Once a gas sensor module is exposed to 10,000ppm or more of R-32, Alarm state is kept thereafter. Do not apply high concentration test gas equivalent to 10,000ppm or more of R-32 while evaluating gas sensor modules. Replace a gas sensor module if it is exposed to a high concentration R-32 gas because its normal performance may be no longer maintained.

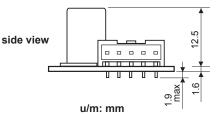
NOTE 2:

If the internal temperature near the gas sensor module becomes higher than the external ambient temperature by 10°C or more due to heat generated by electronic components in a device into which this gas sensor module is incorporated, the set alarm threshold may drift. Please consult with Figaro if there is difficulty in designing a device so as to keep the temperature rise inside the device within 10°C.

Figaro Engineering Inc. reserves the right to make changes without notice to this product to improve reliability, functioning, or design.

Structure and Dimensions





FIGARO ENGINEERING INC.

1-5-11 Senba-nishi

Mino, Osaka 562-8505 JAPAN

Phone: (81)-72-728-2561 Fax: (81)-72-728-0467

www.figaro.co.jp

email: figaro@figaro.co.jp